

Leaving No One Behind

Team TADA (Myanmar)

Kaung Zarni Naing San Htet Aung

4 QUALITY EDUCATION



About Us



Kaung Zarni Naing

TEAM LEADER

Third Year Sudent

Mechatronics Dept @ YTU





San Htet Aung

TEAM MEMBER

Third Year Student

Mechatronics Dept @ YTU

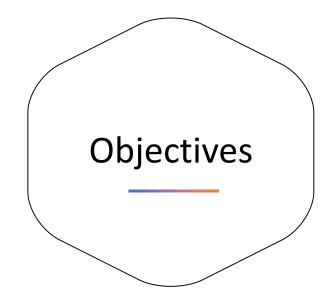


sanhtetaung.sha98@gmail.com



Ensure that all girls and boys complete

free, equitable and quality primary and secondary education





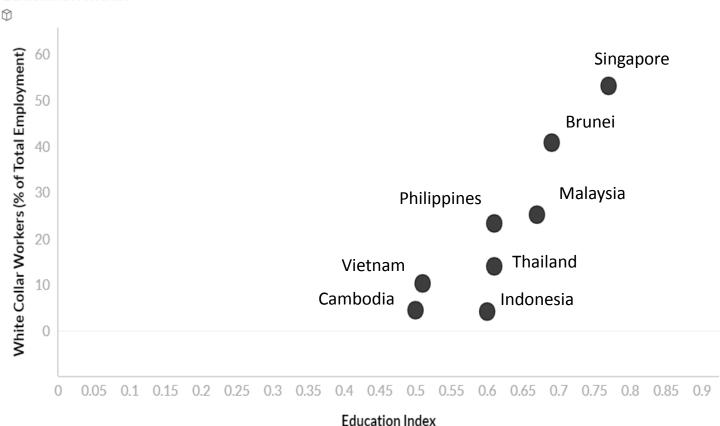
Ensure that all youth and a substantial proportion of adults, both men and women, achieve literacy and numeracy



Ensure equal access for all women and men to affordable and quality technical, vocational and tertiary education, including university

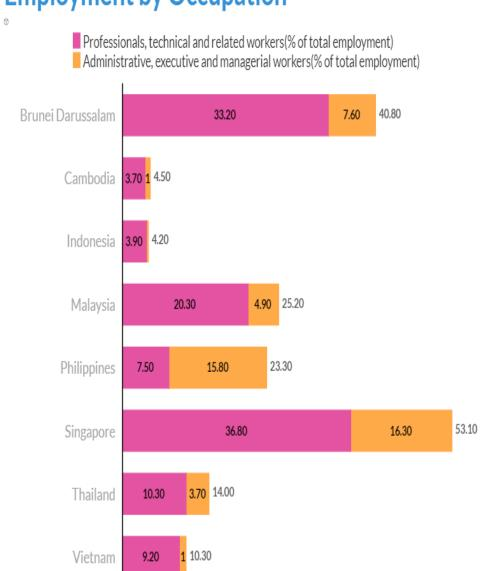
Relating Human Index with Education

Education Index

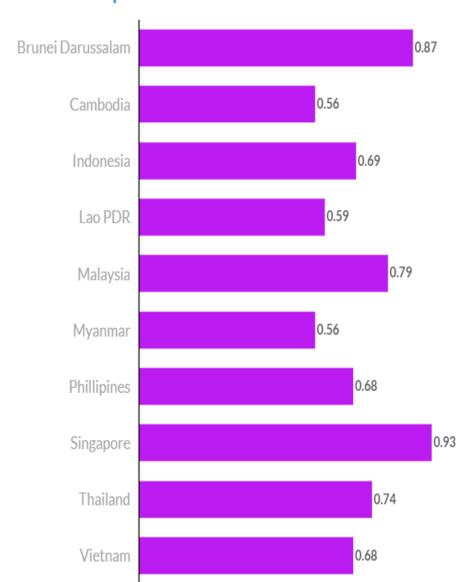


 The higher the educational index of a country, the higher the percent of highskilled workers in total employment.

Employment by Occupation



Human Development Index





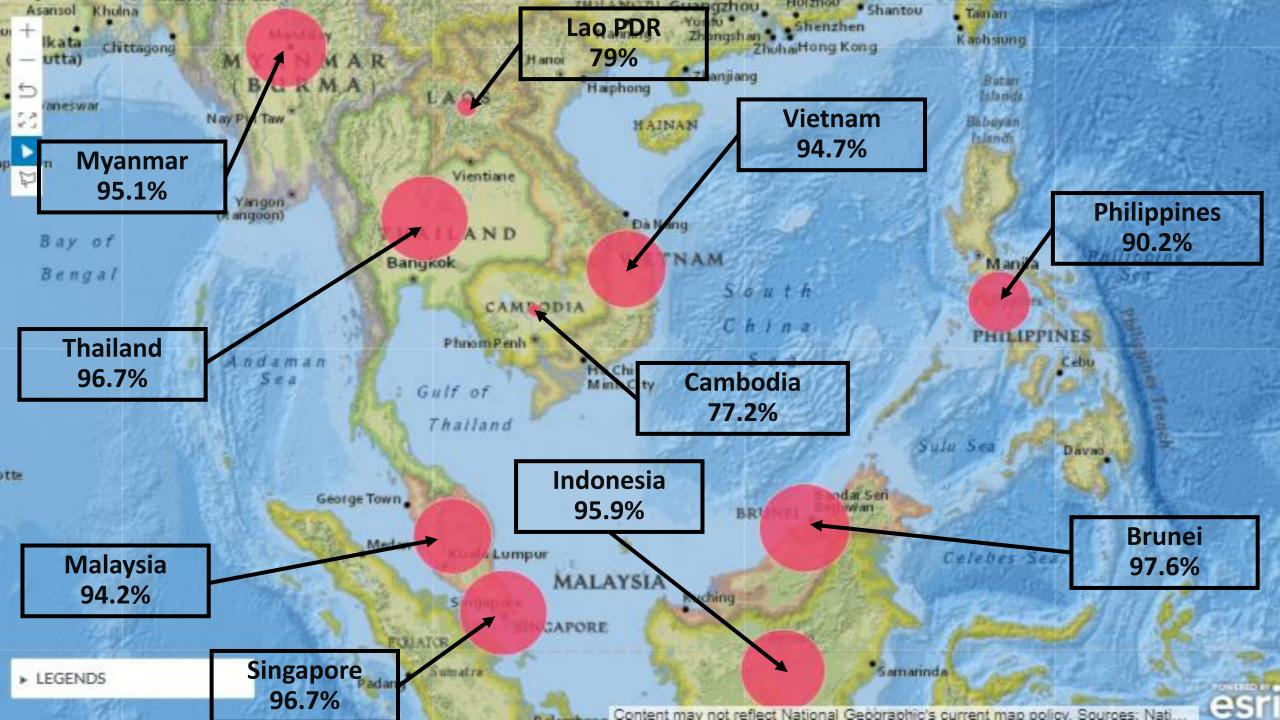


What is happening Now In ASEAN?



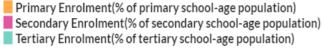


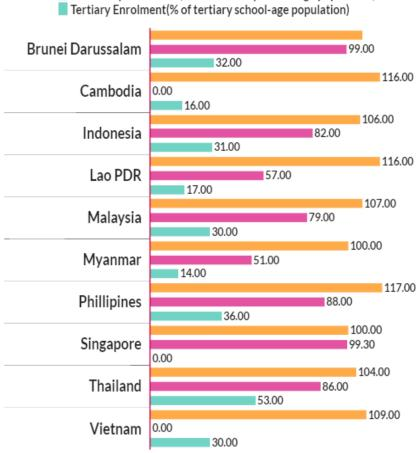




Enrollment and Attendance

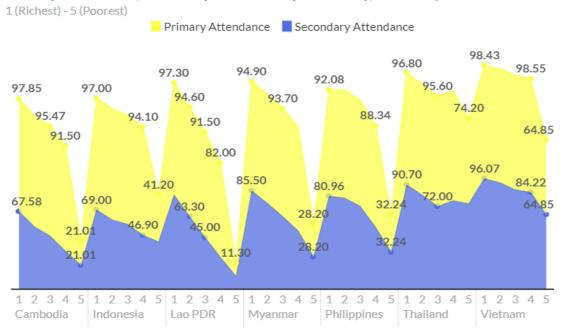
Enrollment Rate (Primary, Secondary, Tertiary)





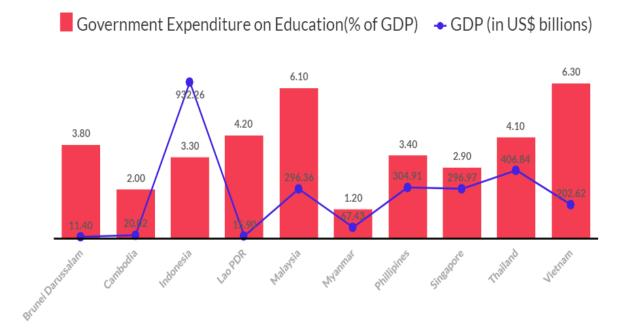
- There is a gradual drop in enrollment rate from primary to secondary and a significant drop from secondary to tertiary education.
- A correlation between wealth quintile and, attendance for primary and secondary education, which is particularly distinct between 4th richest and poorest quintiles.

Primary Attendance, Secondary Attendance per Country, Wealth Quintile



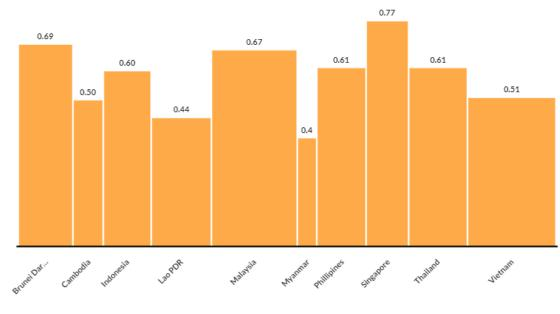
Government Expenditure

GDP Vs. Government Expenditure on Education



 The educational index of a country is heavily influenced by the government expenditure spent on education.

Education Index, Government Expenditure on Education



However this influence is mainly caused by how the expenditure is managed rather than its magnitude.











Government Expenditure

- Increase the government expenditure spent on education
- Build a mechanism to monitor the effectiveness of government expenditure on education



Infrastructure

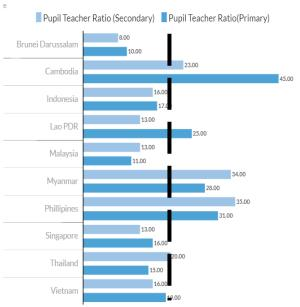
 Invest in educational infrastructures and resources

Teachers

- Attempt to fill the requirement of welltrained and well-qualified teachers
 - Teaching profession should be promoted with a higher salary



Pupil Teacher Ratio for Primary School and Secondary School





Non-formal Primary Education

 Provide accessible and quality nonformal primary education

Technical and Vocational Education and Training

 Promote Technical and Vocational Education and Training to provide a decent alternative career pathway for youths without access to formal education







Higher Education

 Remove barriers preventing students from getting into higher education

Digital Literacy

 Develop the digital literacy of students





The Quality of Education

- Curricula should be revised and 21st Century Soft Skills should be integrated into the curricula
- Encourage STEAM education system

WHY?

 The relations between the educational index, the percent of high skilled workers, and the human development index of a country



WHAT?

- Higher Youth Literacy Rate
- Higher Primary, Secondary, and Tertiary Enrollment Rates
- A quality education

HOW?

- Government Expenditure
- Infrastructure
- Teacher
- Non-formal Primary Education

- TVET
- Higher Education
- Digital Literacy
- STEAM

List of References

- http://hdr.undp.org/en/countries
- https://data.worldbank.org/data-catalog/country-profiles
- https://mdgs.un.org/unsd/mdg/Metadata.aspx
- http://www.aseanstats.org/category/yearbook/
- http://tellmaps.com/uis/literacy/#!/tellmap/-601865091
- http://www.tellmaps.com/sdg4/#!/tellmap/-1210327701
- http://tellmaps.com/uis/teachers/#!/tellmap/873758989
- ASEAN State of Education Report 2013
- ASEAN Statistical Yearbook 2012
- ASEAN Statistical Yearbook 2013
- ASEAN Statistical Yearbook 2015
- ASEAN Community in Figures 2016
- ASEAN Statistical Report on Millennium Development Goals 2017